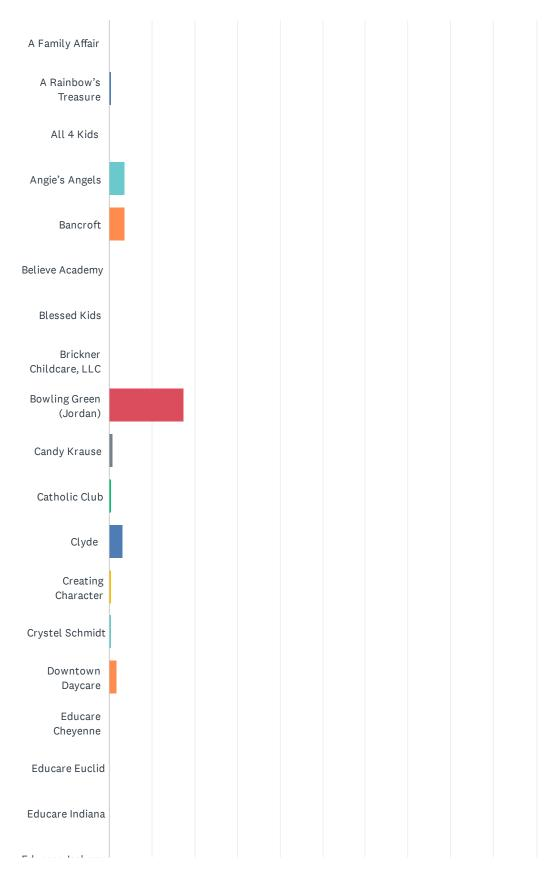
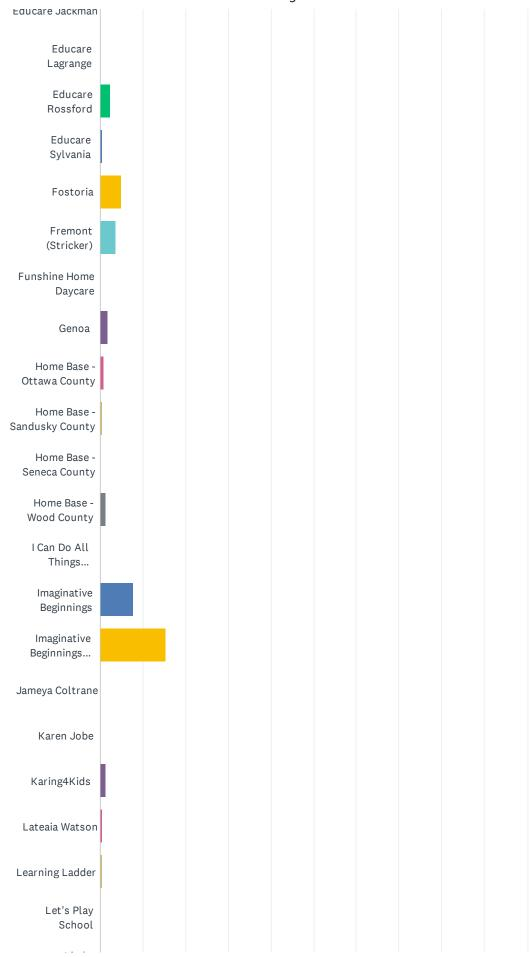
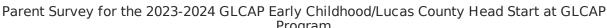
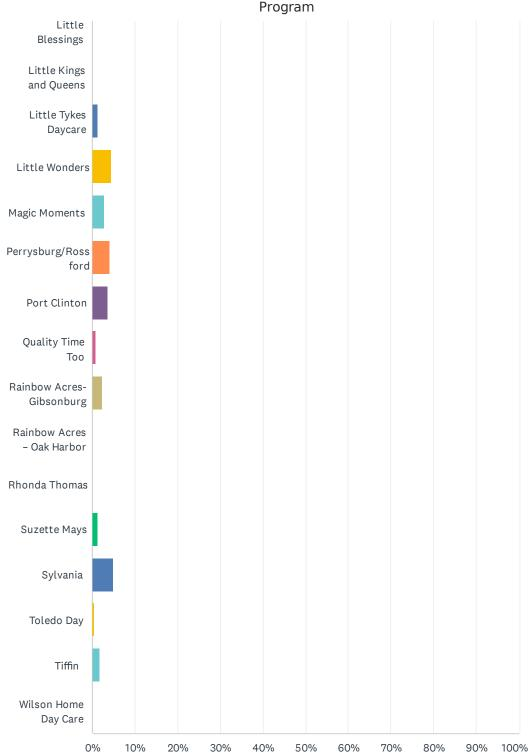
Q1 What center does your child attend?

Answered: 223 Skipped: 0









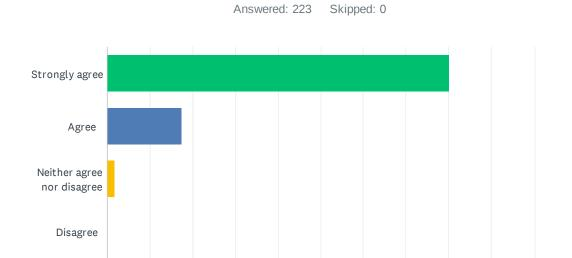
Parent Survey for the 2023-2024 GLCAP Early Childhood/Lucas County Head Start at GLCAP Program

ANSWER CHOICES	RESPONSES	
A Family Affair	0.00%	0
A Rainbow's Treasure	0.45%	1
All 4 Kids	0.00%	0
Angie's Angels	3.59%	8
Bancroft	3.59%	8
Believe Academy	0.00%	0
Blessed Kids	0.00%	0
Brickner Childcare, LLC	0.00%	0
Bowling Green (Jordan)	17.49%	39
Candy Krause	0.90%	2
Catholic Club	0.45%	1
Clyde	3.14%	7
Creating Character	0.45%	1
Crystel Schmidt	0.45%	1
Downtown Daycare	1.79%	4
Educare Cheyenne	0.00%	0
Educare Euclid	0.00%	0
Educare Indiana	0.00%	0
Educare Jackman	0.00%	0
Educare Lagrange	0.00%	0
Educare Rossford	2.24%	5
Educare Sylvania	0.45%	1
Fostoria	4.93%	11
Fremont (Stricker)	3.59%	8
Funshine Home Daycare	0.00%	0
Genoa	1.79%	4
Home Base - Ottawa County	0.90%	2
Home Base - Sandusky County	0.45%	1
Home Base - Seneca County	0.00%	0
Home Base - Wood County	1.35%	3
I Can Do All Things Childcare	0.00%	0
Imaginative Beginnings	7.62%	17

Parent Survey for the 2023-2024 GLCAP Early Childhood/Lucas County Head Start at GLCAP Program

Imaginative Beginnings Maumee	15.25% 0.00%	34
Jameya Coltrane	0.0070	
Karen Jobe	0.00%	0
Karing4Kids	1.35%	3
Lateaia Watson	0.45%	1
Learning Ladder	0.45%	1
Let's Play School	0.00%	0
Little Blessings	0.00%	0
Little Kings and Queens	0.00%	0
Little Tykes Daycare	1.35%	3
Little Wonders	4.48%	10
Magic Moments	2.69%	6
Perrysburg/Rossford	4.04%	9
Port Clinton	3.59%	8
Quality Time Too	0.90%	2
Rainbow Acres- Gibsonburg	2.24%	5
Rainbow Acres – Oak Harbor	0.00%	0
Rhonda Thomas	0.00%	0
Suzette Mays	1.35%	3
Sylvania	4.93%	11
Toledo Day	0.45%	1
Tiffin	1.79%	4
Wilson Home Day Care	0.00%	0
Total Respondents: 223		
Total Noopondontol 220		

Q2 When I entered my child's center, I felt welcomed and was greeted in a timely manner.



Strongly disagree

0%

10%

20%

30%

40%

50%

60%

70%

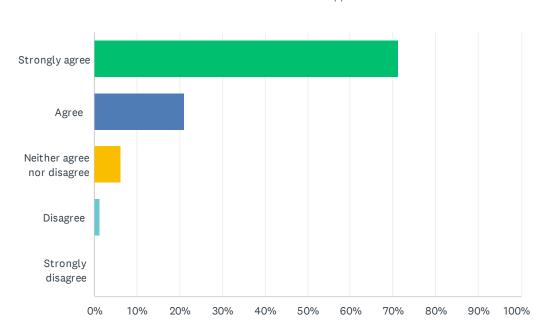
80%

90% 100%

ANSWER CHOICES	RESPONSES	
Strongly agree	80.27%	179
Agree	17.49%	39
Neither agree nor disagree	1.79%	4
Disagree	0.00%	0
Strongly disagree	0.45%	1
TOTAL		223

Q3 My center has convenient hours of operation.

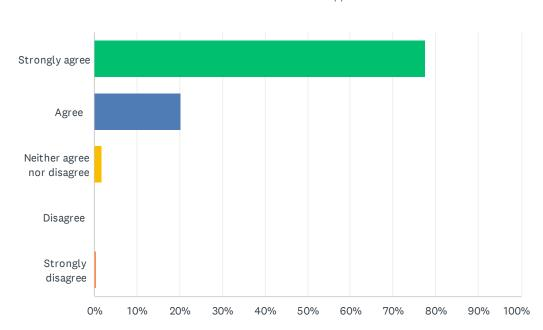




ANSWER CHOICES	RESPONSES	
Strongly agree	71.30%	159
Agree	21.08%	47
Neither agree nor disagree	6.28%	14
Disagree	1.35%	3
Strongly disagree	0.00%	0
TOTAL		223

Q4 The center is clean and safe for my child.

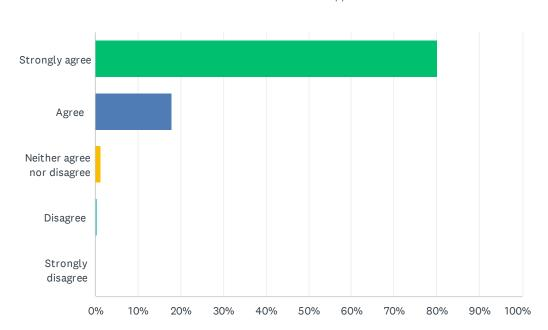




ANSWER CHOICES	RESPONSES
Strongly agree	77.58% 173
Agree	20.18% 45
Neither agree nor disagree	1.79% 4
Disagree	0.00%
Strongly disagree	0.45% 1
TOTAL	223

Q5 Staff treats me with respect.

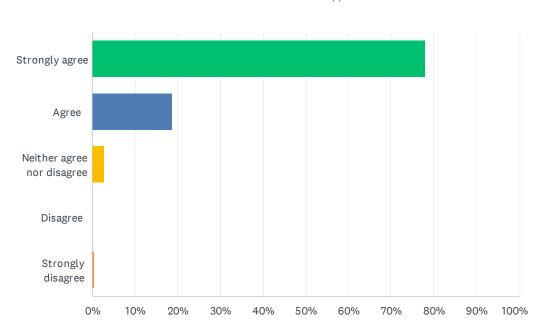




ANSWER CHOICES	RESPONSES	
Strongly agree	80.27%	179
Agree	17.94%	40
Neither agree nor disagree	1.35%	3
Disagree	0.45%	1
Strongly disagree	0.00%	0
TOTAL		223

Q6 Staff respects my family's cultural background.

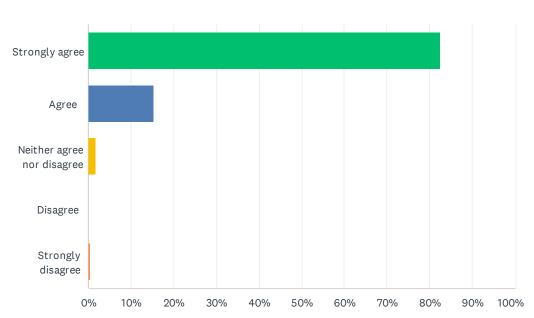




ANSWER CHOICES	RESPONSES	
Strongly agree	78.03%	174
Agree	18.83%	42
Neither agree nor disagree	2.69%	6
Disagree	0.00%	0
Strongly disagree	0.45%	1
TOTAL		223

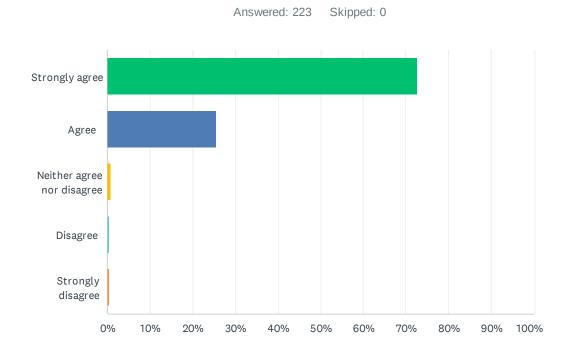
Q7 Staff communicates with me in my preferred language.





ANSWER CHOICES	RESPONSES	
Strongly agree	82.51%	184
Agree	15.25%	34
Neither agree nor disagree	1.79%	4
Disagree	0.00%	0
Strongly disagree	0.45%	1
TOTAL		223

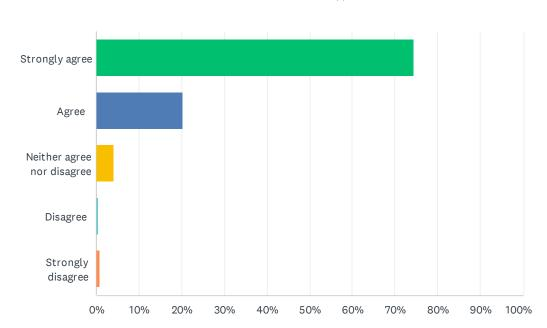
Q8 The Application and Enrollment process to get into the program was simple.



ANSWER CHOICES	RESPONSES
Strongly agree	72.65% 162
Agree	25.56% 57
Neither agree nor disagree	0.90% 2
Disagree	0.45% 1
Strongly disagree	0.45% 1
TOTAL	223

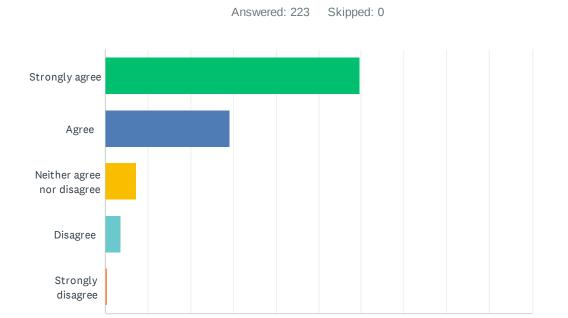
Q9 The Family Advocate (FA) is available when I need him/her.





ANSWER CHOICES	RESPONSES	
Strongly agree	74.44%	166
Agree	20.18%	45
Neither agree nor disagree	4.04%	9
Disagree	0.45%	1
Strongly disagree	0.90%	2
TOTAL		223

Q10 I was informed about other GLCAP or community resources.



40%

50%

60%

70%

80%

90%

100%

0%

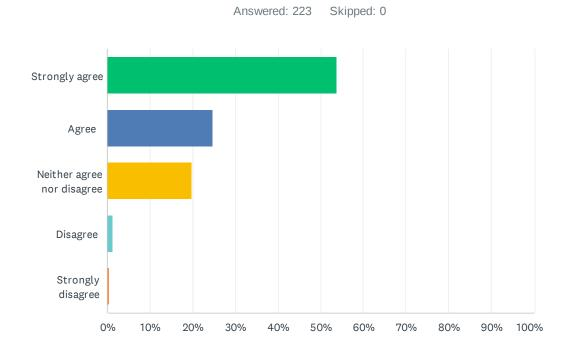
10%

20%

30%

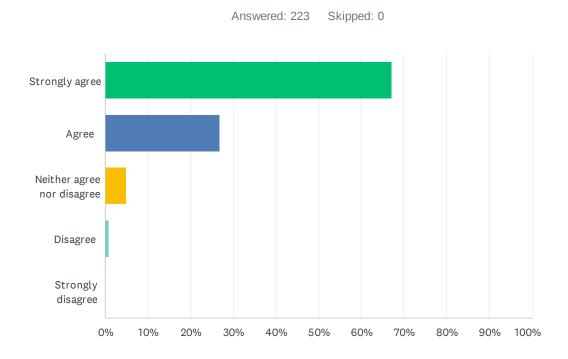
ANSWER CHOICES	RESPONSES	
Strongly agree	59.64%	133
Agree	29.15%	65
Neither agree nor disagree	7.17%	16
Disagree	3.59%	8
Strongly disagree	0.45%	1
TOTAL		223

Q11 If my family had any needs such as a need for food, clothing, etc., my needs were met.



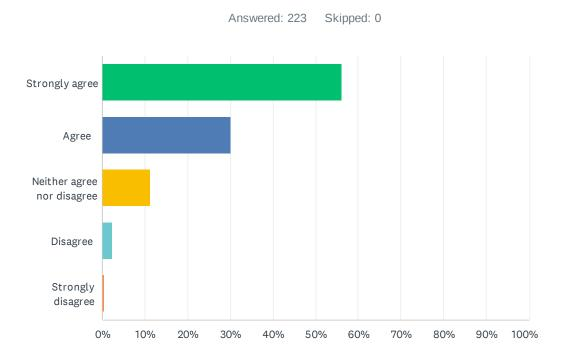
ANSWER CHOICES	RESPONSES	
Strongly agree	53.81%	120
Agree	24.66%	55
Neither agree nor disagree	19.73%	44
Disagree	1.35%	3
Strongly disagree	0.45%	1
TOTAL		223

Q12 My child has experienced valuable educational experiences that will prepare him/her for school readiness.



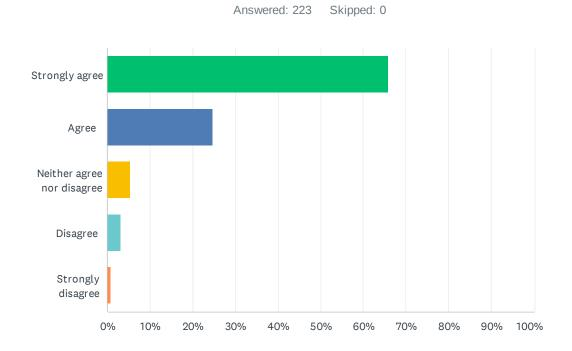
ANSWER CHOICES	RESPONSES
Strongly agree	67.26% 150
Agree	26.91% 60
Neither agree nor disagree	4.93% 11
Disagree	0.90% 2
Strongly disagree	0.00%
TOTAL	223

Q13 My child receives individual teaching based upon his/her individual needs.



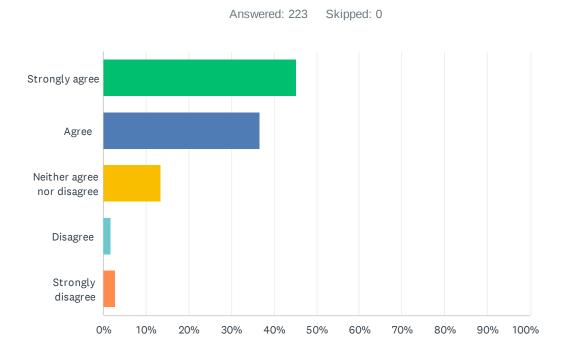
ANSWER CHOICES	RESPONSES
Strongly agree	56.05% 125
Agree	30.04% 67
Neither agree nor disagree	11.21% 25
Disagree	2.24% 5
Strongly disagree	0.45% 1
TOTAL	223

Q14 My child's teacher talks to me regularly about my child's progress. Example – Parent/Teacher Conference



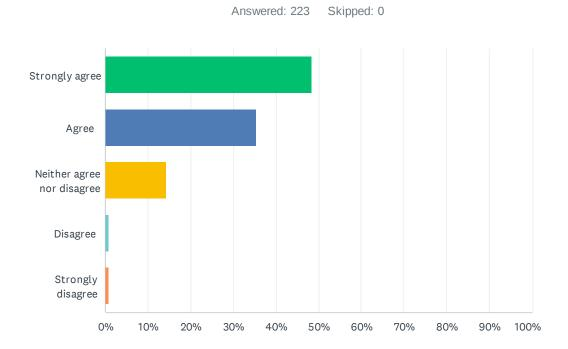
ANSWER CHOICES	RESPONSES	
Strongly agree	65.92%	47
Agree	24.66%	55
Neither agree nor disagree	5.38%	12
Disagree	3.14%	7
Strongly disagree	0.90%	2
TOTAL	2	23

Q15 My child likes the food served at the center.



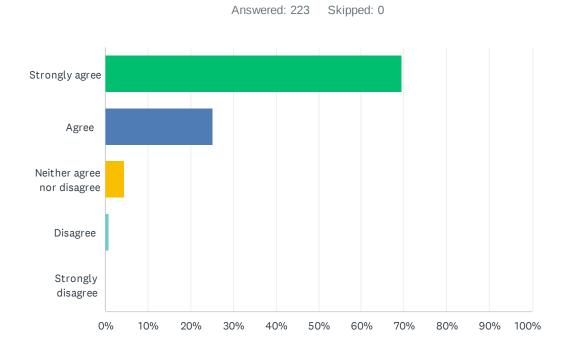
ANSWER CHOICES	RESPONSES
Strongly agree	45.29% 101
Agree	36.77% 82
Neither agree nor disagree	13.45% 30
Disagree	1.79%
Strongly disagree	2.69%
TOTAL	223

Q16 The program has helped me learn about healthy foods for my child.



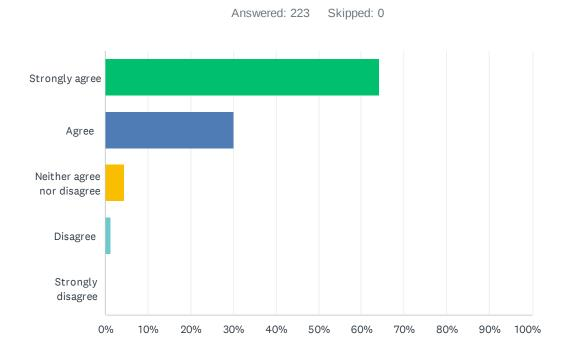
ANSWER CHOICES	RESPONSES	
Strongly agree	48.43%	108
Agree	35.43%	79
Neither agree nor disagree	14.35%	32
Disagree	0.90%	2
Strongly disagree	0.90%	2
TOTAL		223

Q17 The program cares about my child's health and dental needs.



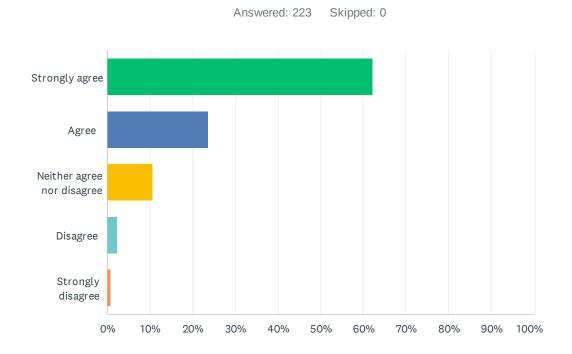
ANSWER CHOICES	RESPONSES	
Strongly agree	69.51%	155
Agree	25.11%	56
Neither agree nor disagree	4.48%	10
Disagree	0.90%	2
Strongly disagree	0.00%	0
TOTAL		223

Q18 I was notified in advance of Parent Cafe's/Meetings and other events for parents. Examples – Newsletters, Fliers, Facebook



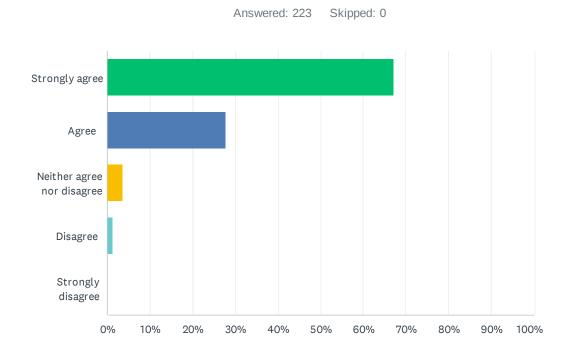
ANSWER CHOICES	RESPONSES
Strongly agree	64.13% 143
Agree	30.04% 67
Neither agree nor disagree	4.48% 10
Disagree	1.35% 3
Strongly disagree	0.00%
TOTAL	223

Q19 I was offered the opportunity to become a volunteer for the program by completing "Homework Sheets" (Inkind) or other options such as participating in meetings, participating in Policy Council, etc.



ANSWER CHOICES	RESPONSES	
Strongly agree	62.33%	139
Agree	23.77%	53
Neither agree nor disagree	10.76%	24
Disagree	2.24%	5
Strongly disagree	0.90%	2
TOTAL		223

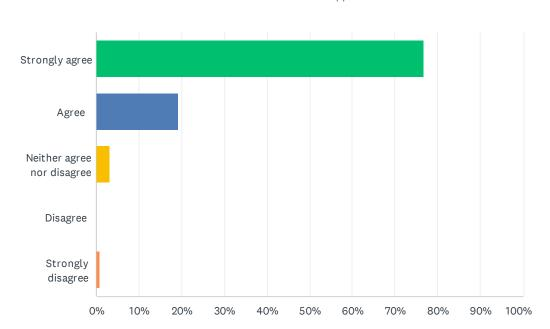
Q20 The program is preparing my child for the next level of school (Head Start or Kindergarten).



ANSWER CHOICES	RESPONSES
Strongly agree	67.26% 150
Agree	27.80% 62
Neither agree nor disagree	3.59% 8
Disagree	1.35% 3
Strongly disagree	0.00%
TOTAL	223

Q21 I would recommend GLCAP to family and friends.

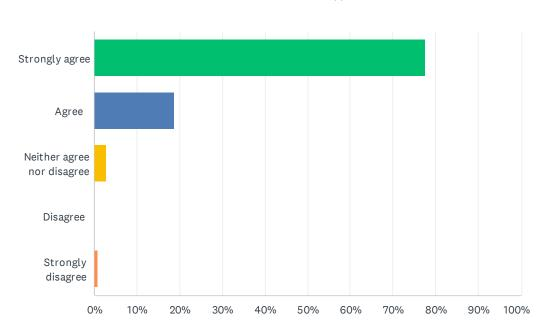




ANSWER CHOICES	RESPONSES	
Strongly agree	76.68%	171
Agree	19.28%	43
Neither agree nor disagree	3.14%	7
Disagree	0.00%	0
Strongly disagree	0.90%	2
TOTAL		223

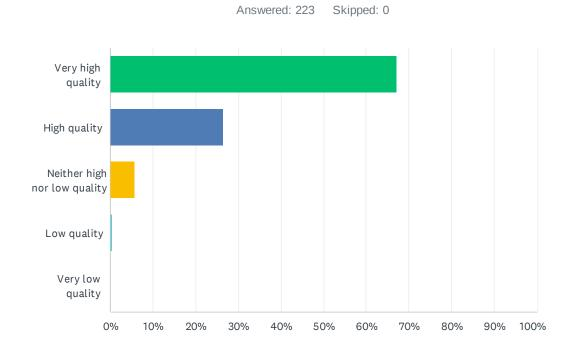
Q22 Overall, I am satisfied with the service I received.





ANSWER CHOICES	RESPONSES	
Strongly agree	77.58%	173
Agree	18.83%	42
Neither agree nor disagree	2.69%	6
Disagree	0.00%	0
Strongly disagree	0.90%	2
TOTAL		223

Q23 How would you rate the GLCAP Early Childhood Programs/Lucas County Head Start at GLCAP overall?



ANSWER CHOICES	RESPONSES
Very high quality	67.26% 150
High quality	26.46% 59
Neither high nor low quality	5.83% 13
Low quality	0.45% 1
Very low quality	0.00%
TOTAL	223

Q24 What kept you and your child engaged in the program?

Answered: 171 Skipped: 52

Q25 The best things I like about GLCAP Early Childhood/Lucas County Head Start at GLCAP is:

Answered: 167 Skipped: 56

Q26 If I could change something about GLCAP Early Childhood/Lucas County Head Start at GLCAP it would be:

Answered: 164 Skipped: 59

Q27 Is there anything else you would like us to know?

Answered: 129 Skipped: 94